

22-23 Climate Survey for Students

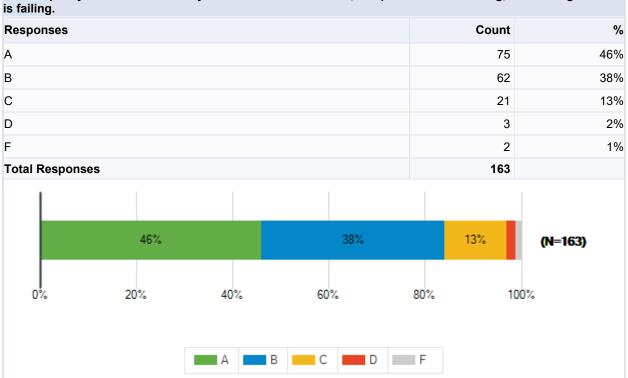
Survey Results

Bentley Elementary

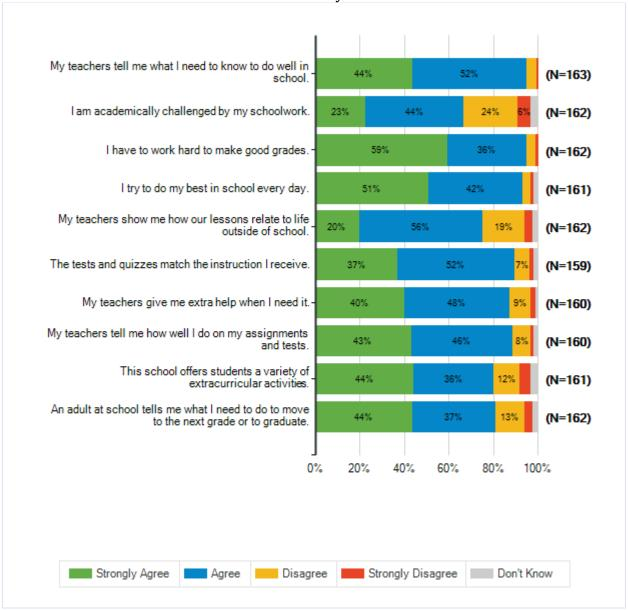
Lamar Consolidated ISD February 1 - March 21, 2023



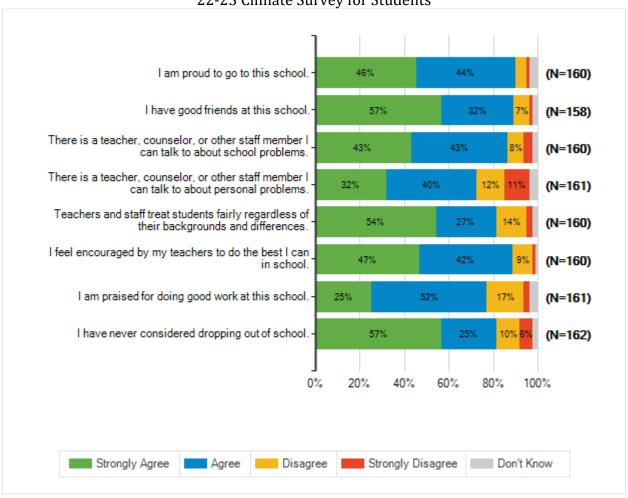
Students receive grades of A, B, C, D or F to report the quality of their work. What grade would you give the overall quality of the education at your school? On this scale, A represents outstanding, C is average and F is failing.



&r	bsp						
Нс	w strongly do you agree or d	lisagree wit	h each of th	e following st	atements?		
		Strongly Agree	Agree	Disagree	Strongly Disagree	Don't Know	Total Responses
	My teachers tell me what I	71	84	7	1	0	
(a)	need to know to do well in school.	44%	52%	4%	1%	0%	163
	I am academically challenged	37	71	39	10	5	
(b)	by my schoolwork.	23%	44%	24%	6%	3%	162
	I have to work hard to make	96	58	6	2	0	
(c)	good grades.	59%	36%	4%	1%	0%	162
	I tru to do mu boot in cobool	82	68	6	2	3	
(d)	I try to do my best in school every day.	51%	42%	4%	1%	2%	161
	My teachers show me how	32	90	30	6	4	
(e)	our lessons relate to life outside of school.	20%	56%	19%	4%	2%	162
	The tests and quizzes match	59	83	11	3	3	
(f)	the instruction I receive.	37%	52%	7%	2%	2%	159
	My togehore give me eytre	64	76	15	3	2	
(g)	My teachers give me extra help when I need it.	40%	48%	9%	2%	1%	160
	My teachers tell me how well	69	73	13	2	3	
(h)	I do on my assignments and tests.	43%	46%	8%	1%	2%	160
	This school offers students a	71	58	19	8	5	
(i)	variety of extracurricular activities.	44%	36%	12%	5%	3%	161
	An adult at school tells me	71	60	21	6	4	
(j)	what I need to do to move to the next grade or to graduate.	44%	37%	13%	4%	2%	162



&r	nbsp						
Но	ow strongly do you agree or d	lisagree wit	h each of th	e following sta	atements?		
		Strongly Agree	Agree	Disagree	Strongly Disagree	Don't Know	Total Responses
	I am proud to go to this	73	71	8	2	6	
(a)	school.	46%	44%	5%	1%	4%	160
	I have good friends at this	90	51	11	2	4	
(b)	school.	57%	32%	7%	1%	3%	158
	There is a teacher, counselor,	69	69	12	6	4	
(c)	or other staff member I can talk to about school problems.	43%	43%	8%	4%	3%	160
	There is a teacher, counselor, or other staff member I can	52	65	20	18	6	
(d)	talk to about personal problems.	32%	40%	12%	11%	4%	161
	Teachers and staff treat students fairly regardless of	87	43	22	4	4	
(e)	their backgrounds and differences.	54%	27%	14%	3%	3%	160
	I feel encouraged by my	75	67	14	2	2	
(f)	teachers to do the best I can in school.	47%	42%	9%	1%	1%	160
	Lam praised for doing good	41	83	27	4	6	
(g)	I am praised for doing good work at this school.	25%	52%	17%	2%	4%	161
	I have never considered	92	40	17	9	4	
(h)	dropping out of school.	57%	25%	10%	6%	2%	162

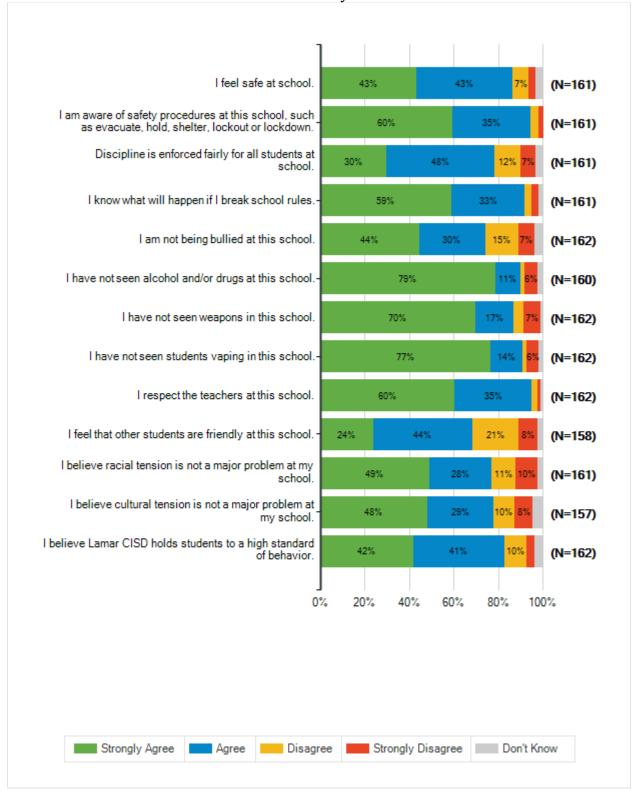


&r	ıbsp						
Ho	ow strongly do you agree or d	lisagree witl	h each of the	e following st	atements?		
		Strongly Agree	Agree	Disagree	Strongly Disagree	Don't Know	Total Response
	I receive support that	48	85	18	4	5	
(a)	addresses my individual needs.	30%	53%	11%	3%	3%	160
	I receive the support I need to	62	78	13	1	5	
b)	prepare for the next grade level/life after high school.	39%	49%	8%	1%	3%	159
	My topohor(a) in/are available	53	87	14	1	4	
(c)	My teacher(s) is/are available when needed.	33%	55%	9%	1%	3%	159
		39	65	35	14	7	
(d)	I adapt to changes easily.	24%	41%	22%	9%	4%	160
		23	57	44	34	2	
(e)	I handle frustrations well.	14%	36%	28%	21%	1%	160
	I can complete all my	45	75	31	5	6	
(f)	assignments in a timely manner.	28%	46%	19%	3%	4%	162
	I receive support that addres	ses my indivi	dual needs	30%	53%	11%	(N=160)
	I receive the support I ne grade le	ed to prepare evel/life after h		39%	49%	8%	(N=159)
	My teacher(s) is/are	e available wh	nen needed	33%	55%	9%	(N=159)
	1	adapt to char	nges easily	24%	41%	22% 9%	(N=160)
		l handle frustr	ations well	14% 36%	28%	21%	(N=160)
	I can complete all my assign	ments in a tim	ely manner	28%	46%	19%	(N=162)
			0%	s 20% 4	10% 60%	80% 100%	;
	Strongly Agree	Agree	Disagre	e Strong	gly Disagree	Don't Knov	v

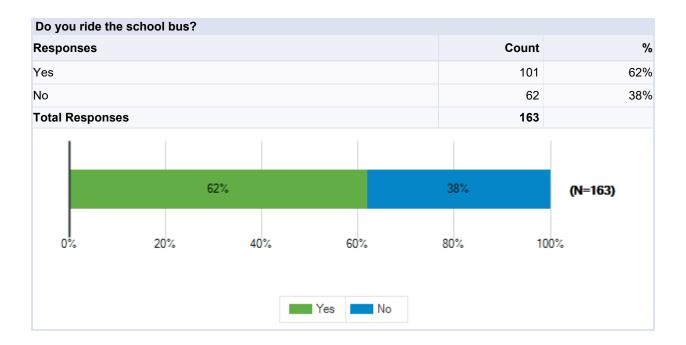
&r	nbsp						
Нс	ow strongly do you agree or d	lisagree with	each of the	following sta	tements?		
		Strongly Agree	Agree	Disagree	Strongly Disagree	Don't Know	Total Responses
	A principal, teacher, guidance counselor, or college &	0	0	0	0	0	
(a)	career facilitator has given me advice on how to apply for scholarships.	0%	0%	0%	0%	0%	0
	A principal, teacher, guidance counselor, or college & career facilitator has given	0	0	0	0	0	
(b)		0%	0%	0%	0%	0%	0
	A principal, teacher, guidance counselor, or college &	0	0	0	0	0	
(c)	career facilitator has explored post-high school career and education paths with me.	0%	0%	0%	0%	0%	0
	TI	here were n	o response	es to this qu	estion.		

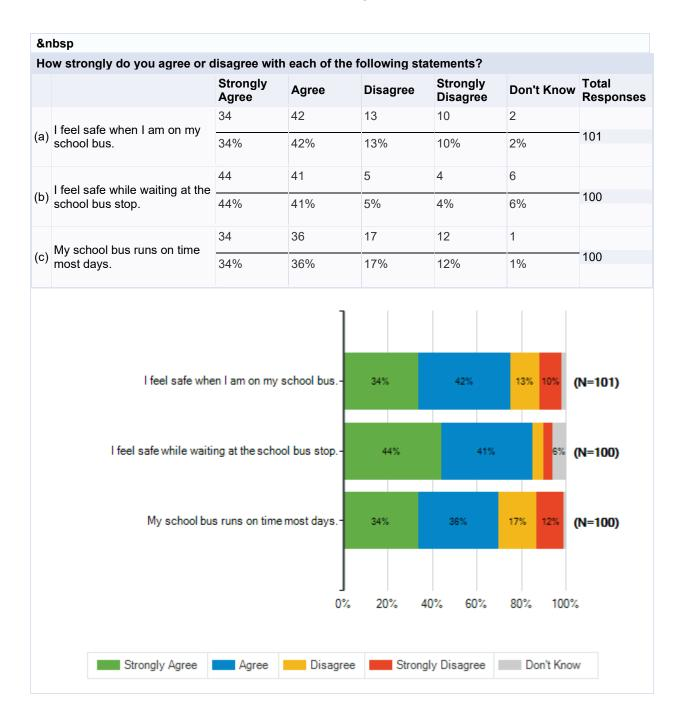
		Strongly	Agree	Disagree	Strongly	Don't Know	Total
		Agree	-	_	Disagree		Responses
٠,	My parents/guardians ask me	97	47	14	3	2	163
a)	about my day at school.	60%	29%	9%	2%	1%	103
	My parents/guardians	38	59	46	13	6	- 400
)	participate in school activities with me.	23%	36%	28%	8%	4%	162
	My parents/guardians	63	74	9	4	11	
;)	communicate with my teachers about how I am doing in school.	39%	46%	6%	2%	7%	161
	My parents/guardians or other family members help	81	65	9	6	2	
I)	other family members help me with my homework if I ask.	50%	40%	6%	4%	1%	163
	My parents/guardians ask me	e about my da	ay at school	60%		29% 9%	(N=163)
	My parents/guardians ask me My parents/guardians parti		ool activities		36%		
				60%	36%		(N=163) (N=162)
	My parents/guardians parti	cipate in scho	ool activities with me.		36% 46%	28% 8%	
	My parents/guardians partion My parents/guardians commabout i	cipate in scho nunicate with how I am doir	ool activities with me. my teachers ng in school. ers help me	23%	46%	28% 8% 6% 7%	(N=162)
	My parents/guardians partion My parents/guardians commabout i	cipate in scho nunicate with how I am doir family memb	ool activities with me. my teachers ng in school. ers help me	23%	46%	28% 8% 6% 7%	(N=162) (N=161)
	My parents/guardians partion My parents/guardians commabout i	cipate in scho nunicate with how I am doir family memb	ool activities with me. my teachers ng in school. ers help me	23% 39% 50%	46%	28% 8% 6% 7%	(N=162) (N=161) (N=163)

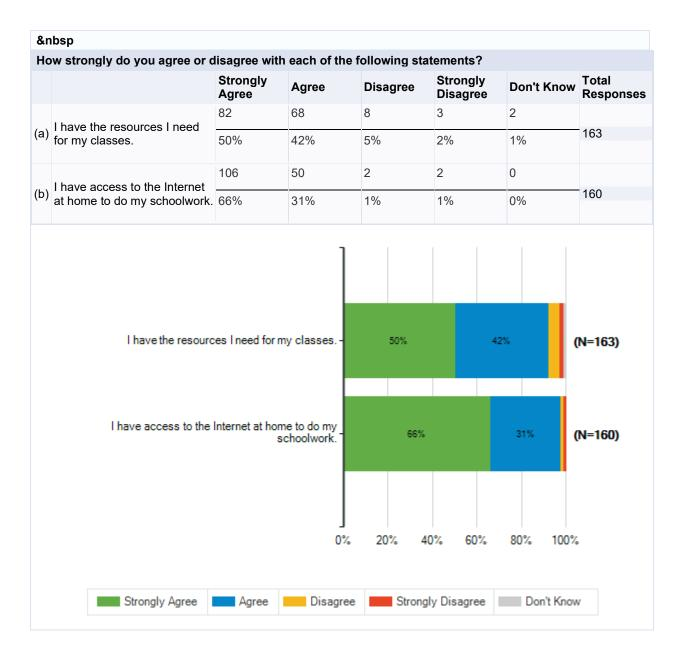
	bsp 						
Но	w strongly do you agree or d	Strongly Agree	Agree	Disagree	Strongly Disagree	Don't Know	Total Responses
		70	69	12	5	5	
(a)	I feel safe at school.	43%	43%	7%	3%	3%	161
	I am aware of safety procedures at this school,	96	56	6	3	0	
(b)	such as evacuate, hold, shelter, lockout or lockdown.	60%	35%	4%	2%	0%	161
	D I	48	78	19	11	5	404
(c)	Discipline is enforced fairly for all students at school.	30%	48%	12%	7%	3%	161
		95	53	5	5	3	
(d)	I know what will happen if I break school rules.	59%	33%	3%	3%	2%	161
	I am not being bullied at this	72	48	24	12	6	
(e)	school.	44%	30%	15%	7%	4%	162
	I have not seen alcohol	126	18	3	9	4	
(f)	and/or drugs at this school.	79%	11%	2%	6%	3%	160
	I have not seen weapons in	113	28	7	12	2	
(g)	this school.	70%	17%	4%	7%	1%	162
	I have not seen students	124	23	3	9	3	
(h)	vaping in this school.	77%	14%	2%	6%	2%	162
	I reappet the teachers at this	98	56	4	2	2	
(i)	I respect the teachers at this school.	60%	35%	2%	1%	1%	162
		38	70	33	13	4	
(j)	I feel that other students are friendly at this school.	24%	44%	21%	8%	3%	158
	I believe racial tension is not	79	45	17	16	4	
(k)	a major problem at my school.	49%	28%	11%	10%	2%	161
413	I believe cultural tension is	76	46	15	13	7	
(I)	not a major problem at my school.	48%	29%	10%	8%	4%	157
	I believe Lamar CISD holds	68	66	16	6	6	
(m)	students to a high standard of behavior.	42%	41%	10%	4%	4%	162

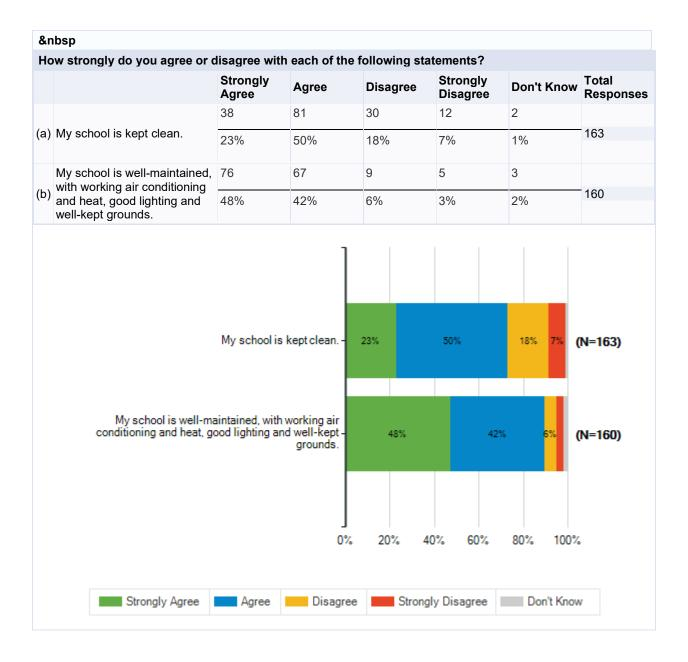


	llying	Strongly	Agree	Disagree	Strongly	Don't Know	Total
		Agree	_	_	Disagree		Responses
	If I tell a teacher or other adult that someone is bullying me,		61	12	5	12	
а)	that someone is builying me, that person will do something to help.	44%	38%	7%	3%	7%	161
	Ob. d h	36	69	31	16	9	
o)	Students here make it clear that bullying is not tolerated.	22%	43%	19%	10%	6%	161
		115	35	10	1	1	
c)	Teachers here make it clear that bullying is not tolerated.	71%	22%	6%	1%	1%	162
	If I tell a teacher or othe bullying me, that person v			44%	38%	7% 7% (N=161)
		will do someth	ing to help. ¯	44%	38%	7% 7% (
	bullying me, that person v Students here make it	will do someth	lying is not tolerated.				-
	bullying me, that person v	will do someth	lying is not tolerated.	22%		19% 10% 6% (
	bullying me, that person v Students here make it	will do someth	lying is not tolerated.	22%	43%	19% 10% 6% (N=161)
	bullying me, that person v Students here make it	will do someth	lying is not tolerated.	22%	43%	19% 10% 6% (N=161) N=162)



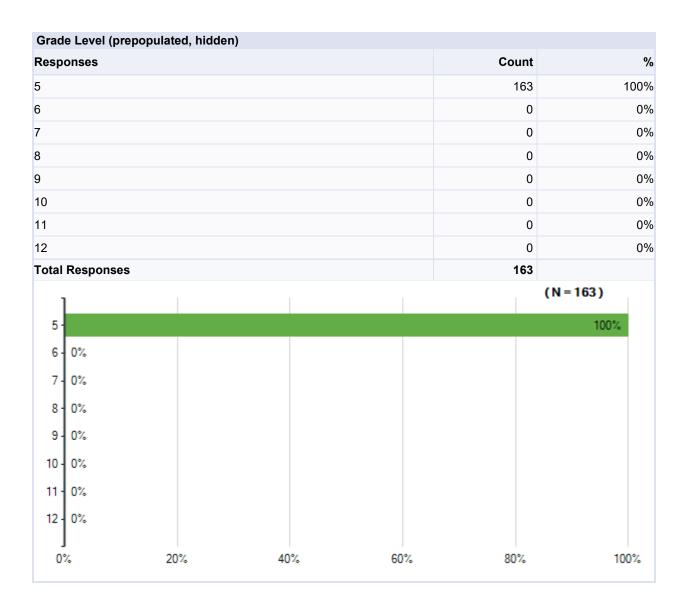


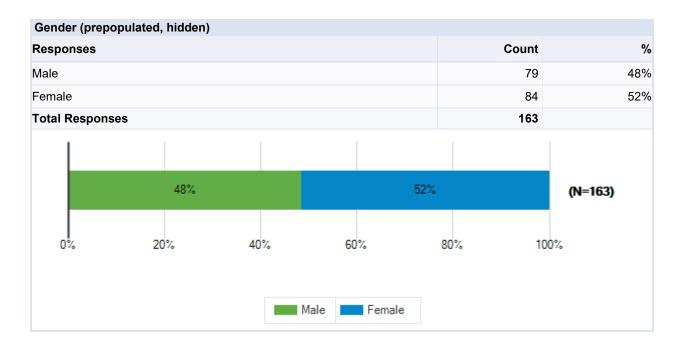


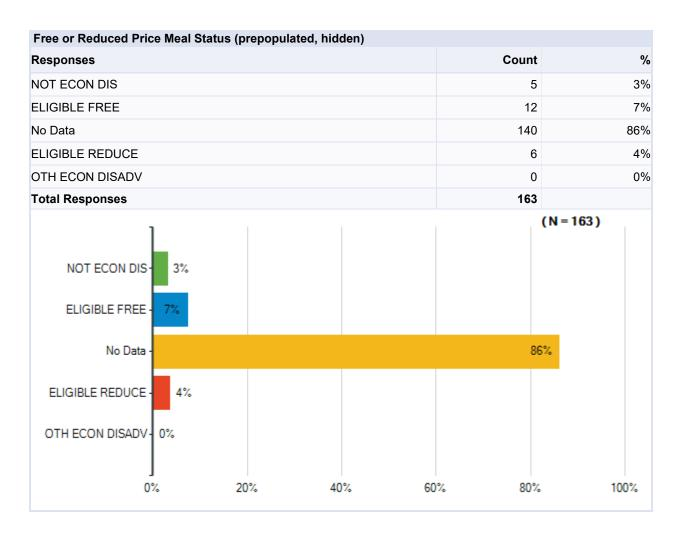


Overall Perceptions of Equity Thinking about Lamar CISD, how strongly do you agree or disagree with each of the following statements? Strongly Strongly **Total** Agree Disagree **Don't Know** Agree Disagree Responses 75 51 3 3 29 All students have equitable (a) access and opportunity to 161 47% 2% 32% 2% 18% succeed. 57 51 6 5 42 The district distributes (b) resources equitably to all 161 35% 32% 4% 3% 26% schools in the district. The campus equitably 89 38 4 6 23 represents students and (c) families of diverse 160 56% 24% 3% 4% 14% backgrounds. 56 41 6 7 47 (d) Curriculum materials are culturally diverse. 157 36% 26% 4% 4% 30% All students have equitable access and opportunity to 47% 18% (N=161)succeed. The district distributes resources equitably to all 35% 26% (N=161)schools in the district. The campus equitably represents students and families 56% (N=160)of diverse backgrounds. Curriculum materials are culturally diverse. -36% 26% 30% (N=157)0% 20% 40% 60% 80% 100% Strongly Agree Agree Disagree Strongly Disagree Don't Know

Culture and Climate Thinking about your school, how strongly do you agree or disagree with each of the following statements? Strongly Strongly Agree Disagree **Don't Know** Agree Disagree Responses 7 43 111 1 1 School leaders and staff at (a) my school are welcoming to 163 68% 26% 1% 1% 4% families of all cultures. School leaders and staff at 3 96 44 4 15 my school are welcoming to 162 families of all economic 59% 27% 2% 2% 9% backgrounds. School leaders and staff at 108 39 3 1 12 my school are welcoming to (c) families of all 163 2% 1% 7% 66% 24% races/ethnicities. 105 42 1 13 1 School leaders and staff at (d) my school are welcoming to 162 65% 26% 1% 1% 8% families of all religions. School leaders and staff at 97 39 3 19 my school are welcoming to families who speak 162 60% 24% 2% 2% 12% languages other than English. School leaders and staff at my school are welcoming to 68% (N=163)families of all cultures. School leaders and staff at my school are welcoming to 59% (N=162)families of all economic backgrounds. School leaders and staff at my school are welcoming to 66% (N=163)families of all races/ethnicities. School leaders and staff at my school are welcoming to 65% 26% (N=162)families of all religions. School leaders and staff at my school are welcoming to 60% (N=162)families who speak languages other than English. 0% 20% 40% 60% 80% 100% Strongly Agree Agree Disagree Strongly Disagree



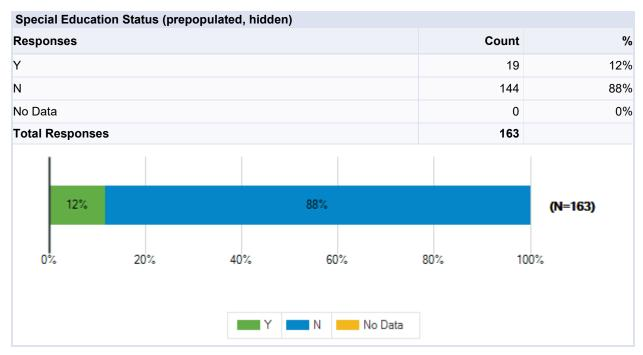




Language Spoken at Home(prepopulated, hidden)	Count	%
Responses		
AFRIKAANS	0	0%
AKAN	0	0%
ALBANIAN, TOSK	0	0%
AMHARIC	0	0%
ARABIC	3	2%
BALINESE	0	0%
BENGALI	1	1%
BOSNIAN	0	0%
BURMESE	0	0%
CAMBODIAN	0	0%
CANTONESE	0	0%
CEBUANO	0	0%
CHAOCHOW/TEOCHIU	0	0%
CHINESE	0	0%
CROATIAN	0	0%
CROW	0	0%
CZECH	0	0%
EFIK	0	0%
ENGLISH	131	80%
ESKIMO	0	0%
ESTONIAN	0	0%
ETHIOPIC	0	0%
EWE	0	0%
FARSI	1	1%
FINNISH	0	0%
FRENCH	1	1%
FUKIEN/HOKKIEN	0	0%
GERMAN	0	0%
GUJARATI	0	0%
HAINANESE	0	0%
HAITIAN-CREOLE	0	0%
HAKKA	0	0%
HAUSA	0	0%
HEBREW	0	0%
HINDI	0	0%
HUNGARIAN	0	0%
IBO/IGBO	1	1%

22 23 diffiate but vey for beaucites		
INDONESIAN	0	0%
ITALIAN	0	0%
JAPANESE	0	0%
KACHE	0	0%
KONKANI	0	0%
KOREAN	0	0%
KRIO	0	0%
KURDISH	0	0%
LAOTIAN	0	0%
LINGALA	0	0%
LITHUANIAN	0	0%
LUGANDA	0	0%
MALAY	0	0%
MALAYALAM	0	0%
MANDARIN	0	0%
MANDE	0	0%
MARATHI	0	0%
NATIVE AMERICAN LANGUAGES	0	0%
NEPALI	0	0%
NORWEGIAN	0	0%
No Data	0	0%
ORIYA	0	0%
OTHER LANGUAGES	0	0%
PANJABI	0	0%
PASHTO	0	0%
PILIPINO	0	0%
POLISH	0	0%
PORTUGUESE	0	0%
RUSSIAN	0	0%
SAMOAN	0	0%
SERBIAN	0	0%
SHANGHAI	0	0%
SHONA	0	0%
SIKKIMESE	0	0%
SINDHI	0	0%
SINHALESE	0	0%
SOMALI	1	1%
SOTHO	0	0%
SPANISH	11	7%
SWAHILI	2	1%
SWEDISH	0	0%

TAIWANESE/FORMOSAN/MIN NAN	0	0%
TAMIL	0	0%
TELUGU	0	0%
THAI	0	0%
TIBETAN	0	0%
TIGRINYA	0	0%
TIWA	1	1%
TURKISH	0	0%
UKRAINIAN	0	0%
URDU	4	2%
VIETNAMESE	4	2%
YORUBA	2	1%
Total Responses	163	





esponses	Count	%
n :		,
hite	77	47%
sian	25	15%
merican Indian or Alaskan Native	2	1%
ack or African American	58	36%
ative Hawaiian or Other Pacific Islander	1	1%
otal Responses	163	
Asian - 15% American Indian or Alaskan Native - 1% Black or African American - 36% Native Hawaiian or Other Pacific Islander - 1%		(N = 163)

